

# **TEACHER'S RESOURCE BOOK**

#### Level 4

- 1 Extra Practice Master: Unit Words Extra Practice Master: Mastery Words Extra Practice Master: Bonus Words Spelling and Language Master Reteaching Follow-Up A Reteaching Follow-Up B
- 2 Extra Practice Master: Unit Words Extra Practice Master: Mastery Words Extra Practice Master: Bonus Words Spelling and Language Master Reteaching Follow-Up A Reteaching Follow-Up B
- 3 Extra Practice Master: Unit Words Extra Practice Master: Mastery Words Extra Practice Master: Bonus Words Spelling and Language Master Reteaching Follow-Up A Reteaching Follow-Up B
- 4 Extra Practice Master: Unit Words Extra Practice Master: Mastery Words Extra Practice Master: Bonus Words Spelling and Language Master Reteaching Follow-Up A Reteaching Follow-Up B
- 5 Extra Practice Master: Unit Words Extra Practice Master: Mastery Words Extra Practice Master: Bonus Words Spelling and Language Master Reteaching Follow-Up A Reteaching Follow-Up B
- 6 Review Master A Review Master B Review Master C Dictionary and Proofreading Practice Master Mastery Words Review Bonus Words Review Mastery Words Test Bonus Words Test Writing Sample Test 1

- 7 Extra Practice Master: Unit Words Extra Practice Master: Mastery Words Extra Practice Master: Bonus Words Spelling and Language Master Reteaching Follow-Up A Reteaching Follow-Up B
- 8 Extra Practice Master: Unit Words Extra Practice Master: Mastery Words Extra Practice Master: Bonus Words Spelling and Language Master Reteaching Follow-Up A Reteaching Follow-Up B
- 9 Extra Practice Master: Unit Words Extra Practice Master: Mastery Words Extra Practice Master: Bonus Words Spelling and Language Master Reteaching Follow-Up A Reteaching Follow-Up B
- 10 Extra Practice Master: Unit Words Extra Practice Master: Mastery Words Extra Practice Master: Bonus Words Spelling and Language Master Reteaching Follow-Up A Reteaching Follow-Up B
- 11 Extra Practice Master: Unit Words Extra Practice Master: Mastery Words Extra Practice Master: Bonus Words Spelling and Language Master Reteaching Follow-Up A Reteaching Follow-Up B

Review A Review B Star Words Review A Star Words Review B Mastery Words Test Bonus Words Test Writing Sample Test 2

- 13Extra Practice Master: Unit Words<br/>Extra Practice Master: Mastery Words<br/>Extra Practice Master: Bonus Words<br/>Spelling and Language Master<br/>Reteaching Follow-Up A<br/>Reteaching Follow-Up B
- 14 Extra Practice Master: Unit Words Extra Practice Master: Mastery Words Extra Practice Master: Bonus Words Spelling and Language Master Reteaching Follow-Up A Reteaching Follow-Up B
- **15** Extra Practice Master: Unit Words Extra Practice Master: Mastery Words Extra Practice Master: Bonus Words Spelling and Language Master Reteaching Follow-Up A Reteaching Follow-Up B
- 16 Extra Practice Master: Unit Words Extra Practice Master: Mastery Words Extra Practice Master: Bonus Words Spelling and Language Master Reteaching Follow-Up A Reteaching Follow-Up B
- 17 Extra Practice Master: Unit Words Extra Practice Master: Mastery Words Extra Practice Master: Bonus Words Spelling and Language Master Reteaching Follow-Up A Reteaching Follow-Up B
- 18 Review Master A Review Master B Review Master C Dictionary and Proofreading Practice Master Mastery Words Review Bonus Words Review Mastery Words Test Bonus Words Test Writing Sample Test 3
- 19 Extra Practice Master: Unit Words Extra Practice Master: Mastery Words Extra Practice Master: Bonus Words Spelling and Language Master Reteaching Follow-Up A Reteaching Follow-Up B

- 20 Extra Practice Master: Unit Words Extra Practice Master: Mastery Words Extra Practice Master: Bonus Words Spelling and Language Master Reteaching Follow-Up A Reteaching Follow-Up B
- 21 Extra Practice Master: Unit Words Extra Practice Master: Mastery Words Extra Practice Master: Bonus Words Spelling and Language Master Reteaching Follow-Up A Reteaching Follow-Up B
- 22 Extra Practice Master: Unit Words Extra Practice Master: Mastery Words Extra Practice Master: Bonus Words Spelling and Language Master Reteaching Follow-Up A Reteaching Follow-Up B
- 23 Extra Practice Master: Unit Words Extra Practice Master: Mastery Words Extra Practice Master: Bonus Words Spelling and Language Master Reteaching Follow-Up A Reteaching Follow-Up B
  - Review Master A
     Review Master B
     Review Master C
     Dictionary and Proofreading Practice Master
     Mastery Words Review
     Bonus Words Review
     Mastery Words Test
     Bonus Words Test
     Writing Sample Test 4
  - Extra Practice Master: Unit Words Extra Practice Master: Mastery Words Extra Practice Master: Bonus Words Spelling and Language Master Reteaching Follow-Up A Reteaching Follow-Up B
- 26 Extra Practice Master: Unit Words Extra Practice Master: Mastery Words Extra Practice Master: Bonus Words Spelling and Language Master Reteaching Follow-Up A Reteaching Follow-Up B

continued

- 27 Extra Practice Master: Unit Words Extra Practice Master: Mastery Words Extra Practice Master: Bonus Words Spelling and Language Master Reteaching Follow-Up A Reteaching Follow-Up B
- 28 Extra Practice Master: Unit Words Extra Practice Master: Mastery Words Extra Practice Master: Bonus Words Spelling and Language Master Reteaching Follow-Up A Reteaching Follow-Up B

29 Extra Practice Master: Unit Words Extra Practice Master: Mastery Words Extra Practice Master: Bonus Words Spelling and Language Master Reteaching Follow-Up A Reteaching Follow-Up B

- 30 Review Master A Review Master B Review Master C Dictionary and Proofreading Practice Master Mastery Words Review Bonus Words Review Mastery Words Test Bonus Words Test Writing Sample Test 5
- 31 Extra Practice Master: Unit Words Extra Practice Master: Mastery Words Extra Practice Master: Bonus Words Spelling and Language Master Reteaching Follow-Up A Reteaching Follow-Up B
- 32 Extra Practice Master: Unit Words Extra Practice Master: Mastery Words Extra Practice Master: Bonus Words Spelling and Language Master Reteaching Follow-Up A Reteaching Follow-Up B

- 33 Extra Practice Master: Unit Words Extra Practice Master: Mastery Words Extra Practice Master: Bonus Words Spelling and Language Master Reteaching Follow-Up A Reteaching Follow-Up B
- 34 Extra Practice Master: Unit Words Extra Practice Master: Mastery Words Extra Practice Master: Bonus Words Spelling and Language Master Reteaching Follow-Up A Reteaching Follow-Up B
- 35 Extra Practice Master: Unit Words Extra Practice Master: Mastery Words Extra Practice Master: Bonus Words Spelling and Language Master Reteaching Follow-Up A Reteaching Follow-Up B

Review Master A Review Master B Review Master C
Dictionary and Proofreading Practice Master Mastery Words Review
Bonus Words Review
Mastery Words Test
Bonus Words Test
Writing Sample Test 6

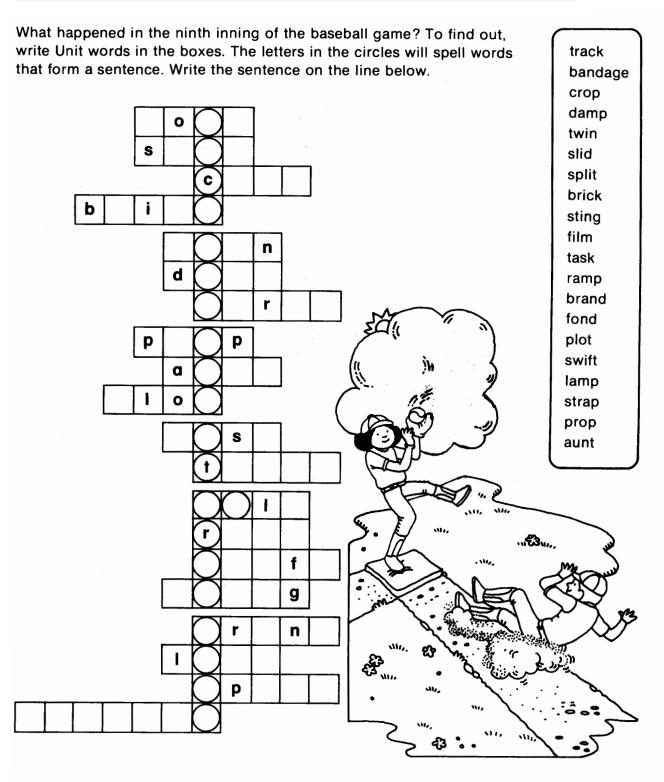
- **Additional Testing Masters**
- **Teaching Aids**
- Writer's Word Bank
- **Answer Keys**

© 2013 Perfection Learning<sup>®</sup> www.perfectionlearning.com

The purchase of this book entitles an individual teacher to reproduce certain pages for use in the classroom. This permitted use of copyrighted material does not extend beyond the building level. Reproduction, transmittal, or retrieval of this work is prohibited without written permission from the publisher. For information regarding permissions, write to: Permissions Department, Perfection Learning, 2680 Berkshire Parkway, Des Moines, Iowa 50325.

94962 ISBN-10: 0-7891-8365-X ISBN-13: 978-0-7891-8365-1

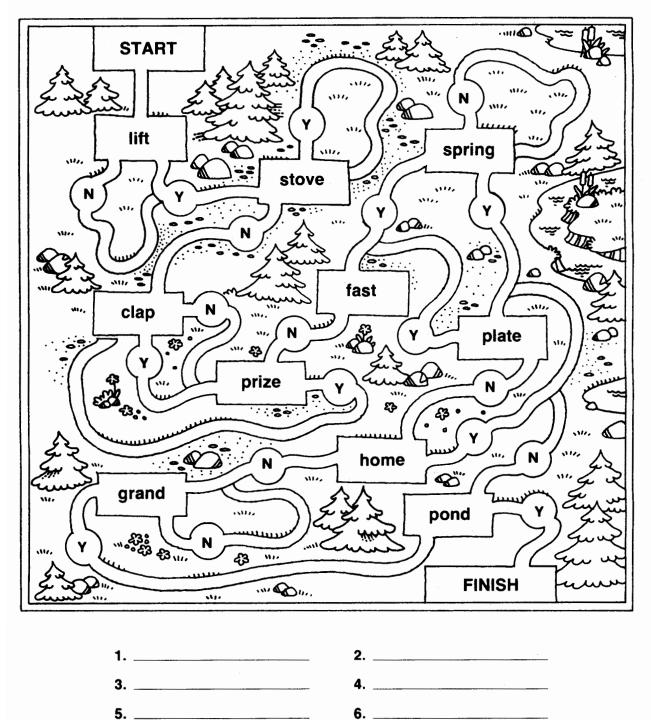
Unit Words





Mastery Words

Use your pencil to go from START to FINISH in the puzzle. When you come to a word, decide if it has a short vowel sound. If it does, make your line go toward  $\mathbf{Y}$  for *yes*. If it does not, make your line go toward  $\mathbf{N}$  for *no*. Write each word that has a short vowel sound below.



**A.** Say each word on the left. Find two words at the top that have the same vowel sound. Put a check in the box below each one. Then write all three words below the chart.

		absence	bottom	spirit	ladder	finish	pond
shit	ft			-			
sto	ck						
sna	ck						
twis	st						
scr	ар						
noz	zle						
1							
3.							
4.					<u>_</u>		
5.							
6.							
<b>B.</b> Fini	ish the ser	tences with	Bonus words.				
7.	The		on a l	nose contro	Is the flow	of water.	
8.	Jonathan	ate a		of cru	nchy apple:	S.	
9.	Mrs. Twai from clas		ly the reason	for her brot	her's		
10.	The Marti	ns		their stor	e with firev	vood during	the winter.
11.	The cat h fence.	ad to		its boo	ly to get th	rough the ho	ole in the
sł	nift sna	ack twist	stock	nozzle	spirit	absence	scrap

# Spelling and Language

Α.		te the Unite ach of the			pegins wit	h the same	e conson	ant cluster	
	1.	promise	- <u></u>			2.	splash		
	3.	string				4.	twelve		
	5.	swam				6.	trip		
	7.	plant			·	8.	crawl		
		stem							
	11.	Write the	Unit	words	that begin	with the	same cor	nsonant cluste	r as brain.
	12.	Write the words.	Unit	word t		vith the sa			as each of these
		desk				sent			
	13.	Write the	Unit	words				onant cluster	as stamp.
	14.	Write the	Unit	words		vith the sa		onant cluster	as hand.
B.	Wri			or eac	h meaning	j below.			
	15.	movie _							
	16.	cloth use	ed to	cover a	. cut				
		ram brar prop stra	nd p	aunt plot crop split	twin slid brick track	film swift task damp	lamp sting fond bandag	ge	

### Reteaching Follow-up A

# 1

#### UNIT WORDS

twin	slid	task	swift
track	split	ramp	lamp
bandage	brick	brand	strap
crop	sting	fond	prop
damp	film	plot	aunt

- 1. Study the Unit words. Say each word to yourself. What do the Unit words have in common?
- 2. Write the Unit words in three groups according to their vowel sounds.

	/i/	/ <b>a</b> /	/ <b>o</b> /					
	· ·							
		· · · ·						
		·····						
		·						
3.	What are the short vowel so	unds in the Unit words?						
4.	Except for the word aunt, ho	w is the sound /a/ usually spelled?						
5.	How are the sounds /o/ and	/i/ spelled?	_					
6.	What can you conclude about the sounds /a/, /i/, and /o/?							
7.	Write other words that have	the sounds /a/, /i/, and /o/.						

# Reteaching Follow-up B

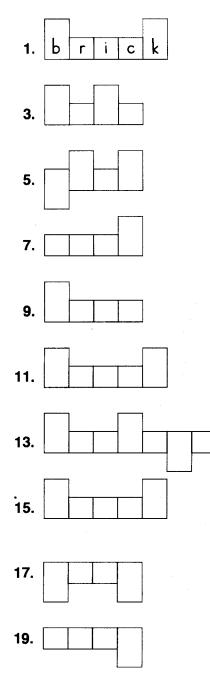
UNIT

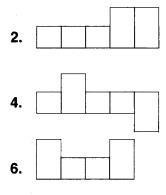
1

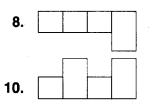
#### **UNIT WORDS**

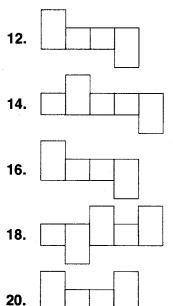
twin	slid	task	swift	damp
track	split	ramp	lamp	film
bandage	brick	brand	strap	plot
crop	sting	fond	prop	aunt

Write each Unit word in its correct shape. The first one has been done for you.







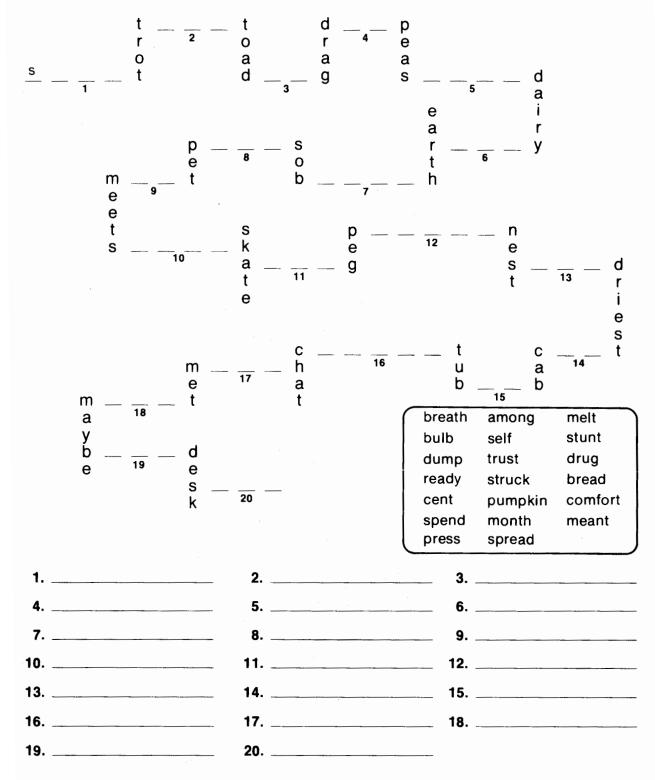


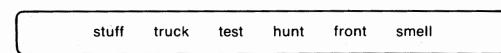
#### 

. L

# Extra Practice

Finish the "word chain" with the Unit words. Write each word in the blank after you have written it in the puzzle.





7. tr \_\_\_\_

9. st \_\_\_\_

11. \_\_\_\_ nt

Some letters are given to help you.

B. Write the four Mastery words that have the sound /u/.

A. Write the two Mastery words that have the sound /e/.



**C.** Now put all the words together to finish this puzzle. Look at the numbers in the boxes where you wrote the words before. They will help you do the puzzle.

**D.** Write the Mastery words that have these consonant clusters.

6. fr \_\_\_\_\_

8. sm \_\_\_\_

С

**Extra Practice** 

Bonus Words

Α.	Rea	ad 1	the	clu	ies.	Yc	ou v	vill	wri	te s	om	ne E	Bon	us	wo	rds	twic	ce.	
	1.	<ol> <li>You can add un- to this word to make it mean the opposite.</li> </ol>																	
	2.	Yo	ou o	can	fee	el ti	his	at y	/ou	r w	rist								
	3. Hearing this might make you jump.																		
	4.	T۲	nis	is a	ιpr	om	ise	of	dar	ige	r.								
	5.	Di	sta	nce	e fro	om	the	e to	p to	o th	e b	otte	om.						
								s ve	•										
					•			ooa	-			,							
				-				d b		be								· ·	
	-							ike											
						-					ho i	thic							
	10.				-					-									
	11.		Ũ			•			-		es	nu	nis	gar	ne.				
	12.	11	nis	sho	bulo	d no	ott	be s	ogę	ду.									
в.	B. Find Bonus words in the puzzle. Circle each word and write it next to the puzzle. The words go across and down.																		
		g			b		t	•		i	k	I	р	р	u	t	r	13	
		m t			a r			r m		d y	r t	e r		c q	h w	e a	d s	14	
	р	i		I	I	S	u	i	u	y	с	h	е	s	s	s	c	15	
	d	w	u	f	q	h	n	a	С	х	r	w	р	а	z	z	a		

dep	th ti	hunder	chess	threat	pulse	crust	pleasant	drenched
					•		•	

wpazzq

n m h j

u

a s

d x s

е r d

у t

j

е С

ekt

nkmgf

w

- 1

0 k

р L s t h

х

b

ghn

f

r е

> b r r g

۷ r

d

d

٧

р 1 е

w

q c

a s

e d s

w

а t s s

С

x r

h t

۷ u

а

b t

k

n t

t у

k h o

υI

hу

h f

16. \_\_\_\_\_

17. \_\_\_\_\_

19. \_\_\_\_\_

20. \_\_\_\_

18. \_\_\_\_\_

# Spelling and Language

Α.	Write the plural form of t 1. Keeping <u>Bread</u> Fresh	he underlined word in eacl	h title.
	2. Ready to Grow a Pur	mpkin	· · · · · · · · · · · · · · · · · · ·
	3. We Struck Gold in th	ne Garbage Dump	
	4. Sneezaway, the Drug	y You Can Trust for Colds	
	5. Butter, a Spread to M	Melt	
	6. A Dollar and a Cent	Meant More	
	7. The Mysterious Ligh	t <u>Bulb</u>	
	8. The <u>Comfort</u> of Hom	e	
	9. A Daring New Stunt		
	10. I Spend One Month	Among the Fish	· 
	11. Take a Deep Breath		
В.	Write the Unit words in t	he titles that were not und	lerlined.
	12	13	14
	15	16	17

UNIT

2

### Reteaching Follow-up A

#### **UNIT WORDS**

end
elf
umpkin
elt
ead
; ;

- 1. Study the Unit words. Say each word to yourself. What do the Unit words have in common?
- 2. Write the Unit words in two groups according to their vowel sounds.

/e/	/u/
	· · · · · · · · · · · · · · · · · · ·
	·
,,,	
What two ways is the vowel	sound /e/ spelled in the Unit words?
What two ways is the vowel	sound /u/ spelled in the Unit words?
	e sounds /e/ and /u/?

6. Write other words that have the sounds /e/ and /u/. Underline the letters that spell the sounds.

**UNIT WORDS** 

#### Reteaching Follow-up B

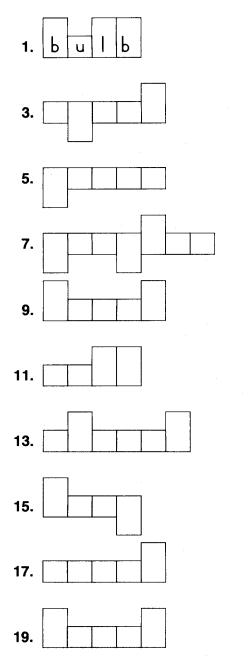
UNIT Word **Shapes** 

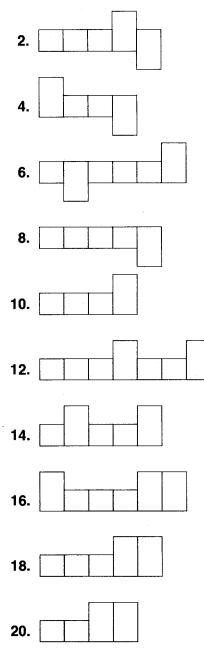
2



breath	stunt	struck	spend	month
press	comfort	spread	self	among
ready	bulb	drug	pumpkin	dump
trust	cent	meant	melt	bread

Write each Unit word in its correct shape. The first one has been done for you.





Choose the word in the box that fits each clue. Write the plural of the word. You will be writing the Unit words.

	toss hobby	pants moth	sandwich	match	stomach	loss	bench
	brush	speech	story flash	tent seal	memory nest	branch parent	cherry
_					<u> </u>		<u> </u>
J. C	Dad made a	pie with th	iese.				
2. N	form and D	ad are thes	<b>e</b> .				
<b>3</b> . C	Campers sle	ep inside t	hese.				
I. F	People in pa	arks sit on	these.				
5. E	Birds keep t	their eggs i	n these.				
	wo of thes		o collecting ar	nd			
<b>7</b> . T	hese are b	ursts of lig	ht.				
<b>B.</b> T	hese can b	e made wi	th meat or che	eese.			
9. T	hese flutte	r their wing	s when they f	ily.			
). F	People use	these to ke	ep their hair r	neat.			
<b>1</b> . T	These are th	houghts of	things that ha	ve happen	ed		
2. T	rees have t	these.				. <u> </u>	· <u> </u>
<b>з.</b> т	hese anima	als swim ur	nder water.				
<b>1.</b> T	he Preside	nt makes th	nese.				
5. T	hese are th	ne opposite	of wins.		· · · · · · · · · · · · · · · · · · ·		
	People and o digest for	-	als need thes	8			
7. Y	'ou use you	ur arms to c	lo these.				
<b>з.</b> т	hese are u	sed to mak	e a fire.				
	hese are fo old aloud.	ound in boo	oks but may al	so be			
	his clothin used in the		our legs. The v	word is alw	ays 		

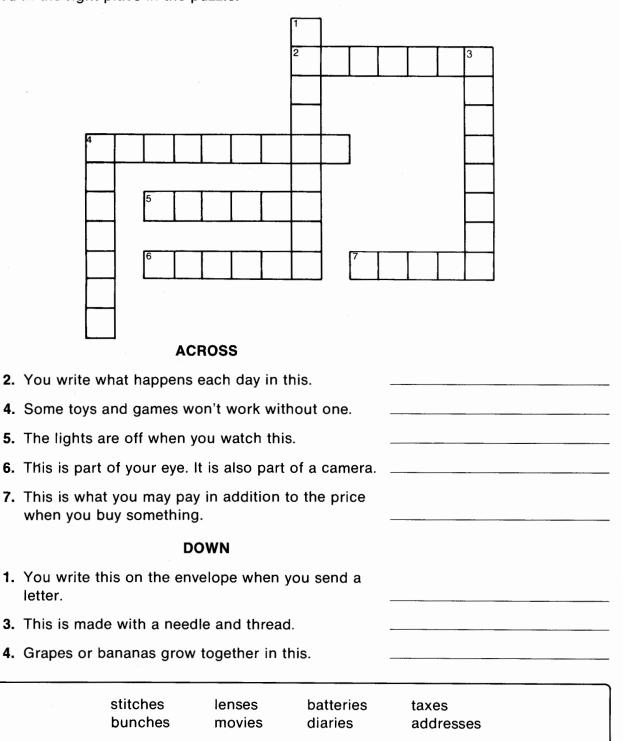
#### Unit Words

UNIT **3** 



To answer the questions, put the words in order. Then write the sentences. Remember to begin a sentence with a capital letter and end it with a period.									
1.	Where hid	e did the the	•	hide? spies	bushes.	The			
2.	Where the	e do the The	paths go	go? lake.	paths	to			
3.	What use	do peor shop.			ney shop? lists w	vhen they	,		
4.	What were	were the toda		nes like he b	today? eaches	crowded			
5.			by put water	in the ju He	ugs? jugs.	put			
<b>6</b> .	Where table.	are the lists		the	on	The			
7.	Which the	paths of paths	did the to	spies ta the	ke? spies	beaches.	The	took	
8.	How m three	nany jug are	gs of ju of	ice are f jugs	there? juice.	There			
9.	Where the		ippy hic Skippy	de the b hid	one? bushes	s. bone	the		
			spies	bush	es list	s beache	s juga	s paths	

Read each clue. Decide which word fits the clue. Write the singular form of the Bonus word in the blank. Then write the plural form of the word in the right place in the puzzle.



### Spelling and language

Each sentence contains a word that does not make sense. Circle the wrong word. Then write the correct Unit word. The correct Unit word will rhyme with the circled word.

- 1. Uncle Jen and I pitch our dents under a tree.
- 2. The ranches of the tree are low.
- 3. Uncle Jen's head hushes against the leaves.
- 4. There are birds' chests in the tree.
- 5. I think I ripped my ants.
- 6. Some flying cloths got into Uncle Jen's sleeping bag.
- 7. We can't have a fire because I forgot patches.
- 8. We'll eat ferries for a snack.
- 9. I see some splashes of lightning in the sky.
- 10. I'm afraid Uncle Jen and I are total crosses at camping!
- 11. We walked down to the ocean to watch the wheels.
- 12. The rough water bosses the seals around.
- 13. I stood on a rock and made peaches like a president.

# Reteaching Follow-up A

#### **UNIT WORDS**

sandwiches	branches	matches	stories
tents	memories	tosses	losses
pants	hobbies	parents	benches
nests	seals	cherries	brushes
speeches	moths	flashes	stomachs

- 1. Study the Unit words. Say each word to yourself. What do the Unit words have in common?
- 2. Write each Unit word under the heading that tells how it was made plural. One word, *pants*, does not fit under any heading.

Add s	Add es	Change the <b>y</b> to <i>i</i> and add es
	·	
3. What did you learn about formi		
•		
4. Write the plurals of these word	S.	
glass	dish	
table	sky	

### Reteaching Follow-up B


Word Shapes

UNIT

3

sandwiches	branches	matches	stories	stomachs
tents	memories	tosses	losses	flashes
pants	hobbies	parents	benches	moths
nests	seals	cherries	brushes	speeches

Write each Unit word in its correct shape. The first one has been done for you.



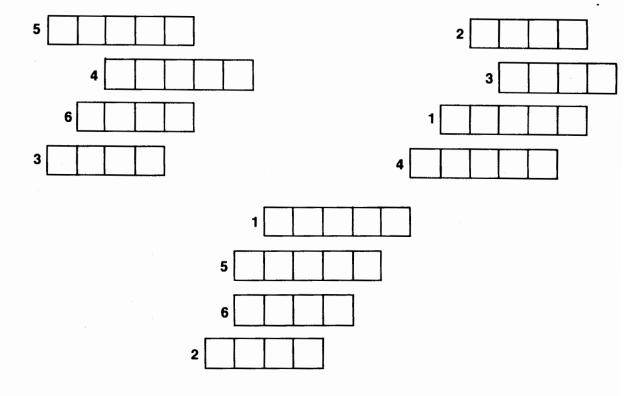
Finish the sentences with Unit words.

UNIT 4

	The		
	The Kevin	-	
	noise in the hall. He got a big		whole hole
	a picture had fallen from the wall. The sunlight began to afternoon. This peach is not		surprise smoke grape cave polite
	The thief building was empty.	-	rice globe divide
	How shall we		pane
	The		fade woke
	The		ripe
10.	The softball crashed through the of glass.		frame space
11.	Julie finished the fifteen minutes.	puzzle in	scrape plane
12.	The bus driver was riders.	to the	stole twice
13.	Larry threw the ball before he got it into the basket.		
14.	Mrs. Andrews bought a for the new painting.		
15.	Peter filled in the with his name and address.		
16.	The rooms in the burning house were	e filled with	
17.	Can you find Australia on the	?	
18.	Dan tried to fix the	in his sweater.	
19.	No one knows who lives in that		
20.	Please help me	off this paint.	



- A. Finish the sentences with Mastery words.
  - 1. The \_\_\_\_\_ woman acted without fear.
  - 2. She saved her best friend's \_\_\_\_\_
  - 3. No one was hurt in the \_\_\_\_\_.
  - 4. I do not like the \_\_\_\_\_ of salty food.
  - 5. Diane \_\_\_\_\_\_ a story about her dog Woof.
  - 6. I \_\_\_\_\_\_ that the Rockets win the game today.
- **B.** Now write the words you wrote above in the squares after the same sentence numbers.



**C.** Find the three words with long vowel sounds that go down in the boxes. Circle them. One has  $/\overline{a}/$ , one has  $/\overline{i}/$ , and one has  $/\overline{o}/$ .

lon		word or words in ea n finish the sentenc vel sound.		
1.	The Jacksons have a house on an isla	a nd.	to re	ent
2.	The general made during the battle.	a	error	
3.	Doug has lived his large apartment or	Ninth Avenue.	life in	a
4.	Rose hopes that he her in the spring.	er boss will		
5.	Mike wanted to Byron but decided	against it.	in his frie	nd
6.	The owner of that a on a slow afternoo	store gets n.		
7.	Kate and Drake ne visit Aunt Jane.	ver	whe	en they
8.	The instructors diving at my camp.		swimming	and
B. Wri	te the spelling for e	ach pronunciation.		
9.	/prə•mōt'/		(	le II Y
		<u> </u>	\	An Port
			( _/	AFRI L
	/grāv/		- Kun f f	
	/in•tīr'/ /bi•hāv'/		E	
	/lōn'səm/		· · ·	
	behave promote	desire Ionesome	entire confide	grave combine



# **Spelling and Language**

Write the Unit word that has the same meaning as the underlined word or words in each sentence. You may use some Unit words twice. Others you may not use at all. You will make one word plural. Then circle  $\mathbf{n}$  or  $\mathbf{v}$  to tell whether the Unit word is a noun or a verb.

1.	It was early when Mario stopped sleeping.	n	v					
2.	Mario's room was as dark as a <u>hole in the side of</u>	n	v					
3.	There was ice on Mario's window glass set in a frame.	n	v					
4.	What a wonderful unexpected thing! Snow!	n	۷					
5.	Ice and snow fell like little pieces of grain.	n	v					
6.	Mario went out to rub the ice off the car windows.							
7.	. He cleared only a small <u>area</u> .							
8.	Moths had chewed a big opening in his mitten.	n	v					
9.	. Mario saw a dusty cloud coming out of ther							
10.	. Mom had made a fire to do something unexpected for							
11.	. Mario fell on the ice and got a <u>wound</u> on his head.							
12.	2. Mario went inside to read a book about two people who robbed a painting from an art store.							
13.	The robbers also took the border around the	n	v					
14.	It was a painting of a bowl of small purple fruit.	n	v					
15.	They got away in a small flying machine.	n	v					
16.	They wanted to sell the loot and split the money.	n	v					
17.	The colors in the painting began to grow pale, so they couldn't sell it.							
18.	The police searched all over the <u>earth</u> for the	n	v					
	whole hole smoke grape cave polite rice globe divide pane fade woke ripe frame space scrape plane stole twice surprise							

### Reteaching Follow-up A

#### UNIT WORDS

whole	polite	fade	scrape
hole	rice	woke	plane
smoke	globe	ripe	stole
grape	divide	frame	twice
cave	pane	space	surprise

- 1. Study the Unit words. Say each word to yourself. What do the Unit words have in common?
- 2. Write each Unit word under the heading of its long vowel sound.

	/ā/	/ī/	/ō/			
3.	How is the long vowel sound	/ā/ spelled?				
4.	How is the long vowel sound	/ī/ spelled?				
5.	How is the long vowel sound	/ō/ spelled?				
6.	. What did you learn about the spelling of long vowel sounds?					
7.	What other ways can /ō/, /ā/	and /ī/ be spelled? Give	examples			
••	that other mayo bar /0/, /d/					


### Reteaching Follow-up B




#### **UNIT WORDS**

whole	polite	fade	scrape	cave
hole	rice	woke	plane	pane
smoke	globe	ripe	stole	space
grape	divide	frame	twice	surprise

Write each Unit word in its correct shape. The first one has been done for you.



Read the clues, and then finish the puzzle with Unit words.



Mastery Words

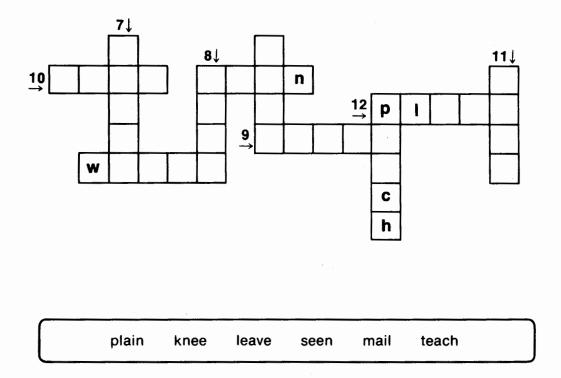
Α.	Add the letters that Mastery words.	spell /ā/	or /ē/ to these con	sonants and write
	1. m I			2. t ch
	<b>3.</b> kn			4. s n
	5. pl n			6.   ve
В.	Write the word that	rhymes w	vith the first word.	
	7. beach	hatch	teach	7
	8. stale	mail	steam	8
	9. eve	leave	wave	9

 10. bean
 ten
 seen
 10. \_\_\_\_\_\_

 11. pea
 knee
 pay
 11. \_\_\_\_\_\_

 12. lane
 pine
 plain
 12. \_\_\_\_\_\_

**C.** Write the words you wrote in **B** after the same numbers in the puzzle. Then finish the other four words. Each one has the vowel sound  $/\bar{a}/$  or  $/\bar{e}/$ .



UNIT 5

<b>A.</b> Add the letters that spell $/\bar{a}/$ or $/\bar{e}/$ and write Bonus words.
1. f lure

	2.	dis se
	3.	cl m
	4.	incr se
	5.	w st
	6.	scr n
	7.	rel se
	8.	squ ze
B.	Rea	d the clues and write Bonus words.
	9.	This word starts with the same prefix as <i>repeat</i> .
	10.	This word begins with the sound that is sometimes
	11.	The last consonant sound in this word is /s/. It has
	12.	This word has the vowel sound /ē/ spelled <i>ea.</i> It has
	13.	This word has the sound /ē/ spelled ee. The last consonant sound in this word is /z/.
	14.	This word starts with the same consonant cluster as the opposite of <i>opened.</i>
	15.	This word starts with the same consonant cluster as
	16.	This word starts with the same sound as the name of the capital of the United States. It has /ā/ spelled <i>ai.</i> It ends with a consonant cluster.

|--|




### Spelling and Language

Homophones are words that sound the same but are spelled differently and have different meanings.

pain – pane steel – steal pale – pail A. Write a word from the box above next to its definition. 1. faded \_\_\_\_\_ bucket \_\_\_\_\_ 2. metal \_\_\_\_\_ rob \_\_\_\_\_ 3. glass in a window frame \_\_\_\_\_ an ache \_\_\_\_ **B.** Use the homophones in the box below to complete the sentences. 4. Tom \_\_\_\_\_\_ up the \_\_\_\_\_ balloon. 5. John \_\_\_\_\_ only \_\_\_\_\_ cherries. 6. Jane will \_\_\_\_\_\_ the letter \_\_\_\_\_ away. 7. Mary has \_\_\_\_\_ read. 8. I will \_\_\_\_\_ you at the \_\_\_\_\_ market. 9. Do you \_\_\_\_\_\_ a strange noise in \_\_\_\_\_? to – two hear – here ate – eight blew – blue meat – meet right - write

**C.** Choose three homophone pairs from the box above. Write a sentence using each pair.



### Reteaching Follow-up A

#### UNIT WORDS

needle	aid	steal	aim
pain	feast	heat	wheat
treat	agree	cream	steam
sneeze	gain	cheese	chain
afraid	steep	pail	straight

- 1. Study the Unit words. Say each word to yourself. What do the Unit words have in common?
- 2. Write the long vowel sound and the spelling of that sound next to each word.

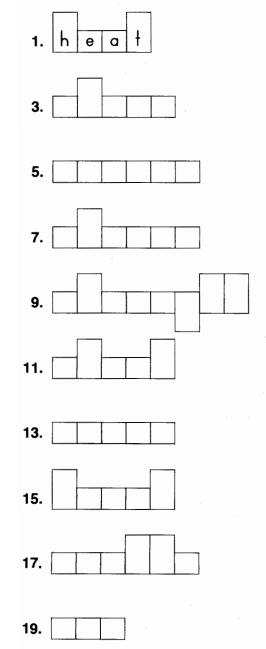
	needle			steal	·····		
	pain			heat			
	treat			cream			
	sneeze			cheese			
	afraid			pail	<del></del>		
	aid			aim		<u></u>	
	feast			wheat			
	agree			steam			
	gain		<u> </u>	chain			
	steep			straight			
3.	What are	the long vowel	sounds in the l	Jnit words?			
4.	How is th	ne vowel sound	/ē/ spelled?				
5.	How is th	ne vowel sound	/ā/ spelled?				
6.	What did	l you learn abou	it the spelling of	long vowel so	ounds in the Ur	it words?	
7.	List othe	r ways to spell t	he sounds /ē/ a	nd /ā/. Give e>	amples of each	٦.	

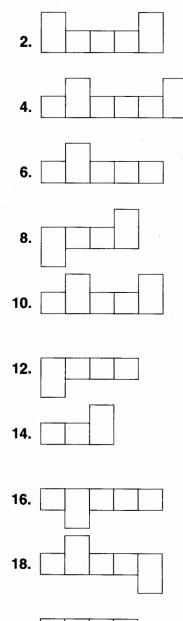
### Reteaching Follow-up B

#### **UNIT WORDS**

aid	steal	aim	afraid
feast	heat	wheat	steep
agree	cream	steam	pail
gain	cheese	chain	straight
	feast agree	feast heat agree cream	feastheatwheatagreecreamsteam

Write each Unit word in its correct shape. The first one has been done for you.





20.

#### Review A: Units 1-2

UNIT 1 aunt crop twin brick bandage plot lamp film fond task UNIT 2 spread meant cent struck comfort readv month trust among

spend

**B. UNIT 2** Finish the story using words from Unit 2. The short vowel sound is given to help you.

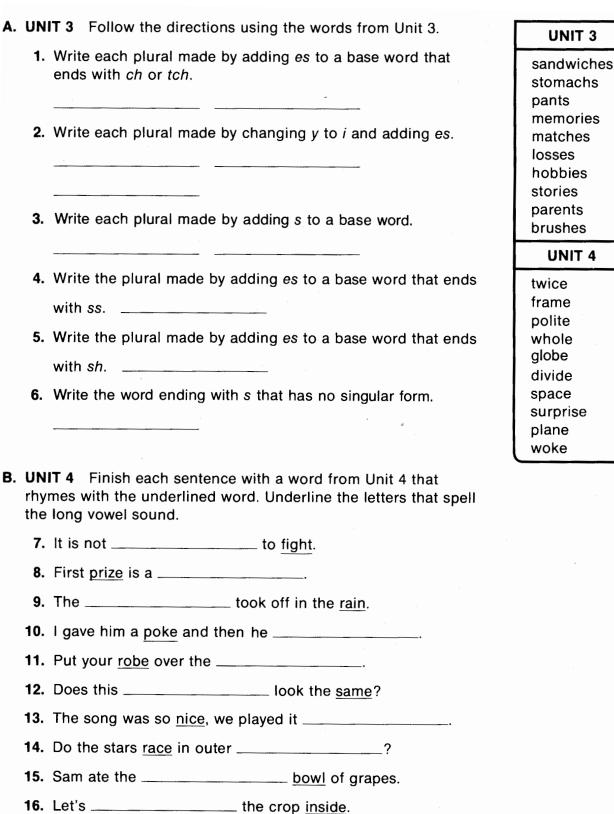
I opened my piggy bank today. I /e/ <u>11</u> the money out on my desk and counted every /e/ <u>12</u>. I found one silver dollar /u/ <u>13</u> the coins. After I counted, it /u/ <u>14</u> me that I do not have much money. Of course, I /e/ <u>15</u> to save more, but somehow I am always more /e/ <u>16</u> to /e/ <u>17</u> than to save. I locked the money in my bank again because I don't /u/ <u>18</u> myself. I tried to /u/ <u>19</u> myself with the idea that I will save more money next /u/ <u>20</u>. I hope so.

11	12	13
14	15	16
17	18	19
20		

\_\_\_\_

#### Name

#### Review B: Units 3-4



© Perfection Learning Spelling • LEVEL 4

### **Review C:** Unit 5 • Test Exercise

A. UNIT 5 Follow the d	directions using word	ts from Unit 5	
			UNIT 5
	dream. Write the wo		aim heat
	om		needle
		word that has to do	agree
-	ld		afraid chain
	meat. Write the wor	d that means "to	straight
warm.''			sneeze cheese
4. Change the p in links.''	<i>pain</i> . Write the word	that means "metal	cream
		er at the beginning to	make a word that
			make a word that
	o the end of <i>need</i> to		
	g sharp.		
	m air. Add a letter at		
	"to point."		
	om strain. Add three		
			_
	om cheek. Add two le		
		) to eat	
		tters to the beginning	
make the word t	hat means "frightene	ed.''	
<b>B. UNITS 1–5</b> Fill in the the circle for <i>no mista</i>		hat is misspelled or	
<b>1</b> 1. plane	<b>3</b> 1. aunt	<b>5</b> 1. stories <b>1</b>	
<ol> <li>politte</li> <li>space</li> </ol>	<ol> <li>ready</li> <li>hobbies</li> </ol>	2. meant 3. bandige	2 1 2 3 4 5
4. woke	4. amung	4. trust 3	
5. (no mistakes)	5. (no mistakes)	5. (no mistakes) 4	1 (1 (2 (3 (4 (5
2 1. globe	4 1. parrents	6 1. fond 5	<b>5</b> (1) (2) (3) (4) (5)
<ol> <li>2. memories</li> <li>3. comfort</li> </ol>	<ol> <li>twice</li> <li>matches</li> </ol>	2. spread 3. twinn	<b>6</b> (1) (2) (3) (4) (5)
4. pants	4. brick	4. sandwiches	
5. (no mistakes)	5. (no mistakes)	5. (no mistakes)	

# **Dictionary and Proofreading 1**

memories month aunt meant polite		crop divide memories	afraid	matches cream aunt	comfort	lamp
----------------------------------	--	----------------------------	--------	--------------------------	---------	------

#### Using the Dictionary to Spell and Write

Put each group of words in alphabetical order.

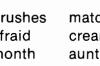
1.	aunt	2.	memories	
	crop		needle	
	brushes		lamp	
	cream		polite	
	divide		meant	
	afraid		month	
	comfort		matches	

#### Proofreading

1. Josie wrote this paragraph about her summer vacation. She misspelled nine words. Three words need capital letters. Circle each misspelled word. Draw three lines under the letters that should be capitals.

During the munth of august, I visited my ant. She lives on a farm. It is far away, so I had to fly there on a plain. On the farm it was time to harvest the corn crup. I was afrade the work would be too hard, but it wasn't. It was my job to devide the good corn from the bad corn. sometimes I worked at night by the light of a limp. My uncle would bring me a glass of cold milk with the creem still in it. i have happy memorys of my visit to the farm.

Write the nine misspelled words correctly.



Mastery Words 6

	ord that begins with each consonant cluster.	UNIT 1
1. fr	2. spr	spring
	· ·	fast
3. br	<b>4.</b> pl	grand
5 or	6. cl	lift
<b>J.</b> yr	<b>0.</b> Cl	clap
7. tr	8. sm	pond
9 60	10. st	UNIT 2
<b>3.</b> sp		test
		stuff
		truck
Write each Mastery	word that ends with each consonant cluster.	hunt front
<b>11.</b> nt (two words)		smell
,		UNIT 3
12. nd (two words)		
<b>13.</b> ft		paths
		lists
		beaches
		jugs bushes
-	u did not use for <b>A</b> and <b>B</b> that contain each	spies
sound.		
<b>14.</b> /a/		UNIT 4
		wrote
<b>15.</b> /e/		brave
16. /i/		life
10. ///		taste
<b>17.</b> /u/		hope fire
<b>18.</b> /ā/		UNIT 5
		seen
ion ror spenieu ea		mail
		teach knee
		plain
		leave
20. /ē/ spelied ee		leave
·		leave
<ol> <li>20. /ē/ spelled ee</li> <li>21. /ī/</li> </ol>		

# Review: Units 1-5

<b>A</b> .	Write the singular form of each o	f these Bonus words.	UNIT 1
	3. diseases         5. movies	2. pulses	snack spirit nozzle stock scrap twist
в.	Write the plural form of each wo	rd.	UNIT 2
·	11. diary       13. address	14. stitch	depth thunder chess threat pulse crust
C.	Write a word that begins with eac		UNIT 3
D.		18. st	stitches batteries taxes bunches movies diaries addresses
	23. desire		UNIT 4
E.	<ul> <li>25. release</li> <li>27. squeeze</li> <li>Write a Bonus word for each def</li> </ul>	26. behave          28. increase	behave desire entire promote lonesome confide combine
	<b>31.</b> a game	32. deepness	UNIT 5
	<ul> <li>33. storm noise</li> <li>34. middle of body</li> </ul>		waist increase screen squeeze claim disease release

Mastery Words 6

	word that is misspelled		
<ol> <li>1. spring</li> <li>2. stuff</li> <li>3. liffe</li> <li>4. lamp</li> <li>5. (no mistakes)</li> </ol>	<ul> <li>8 1. sneeze</li> <li>2. cheese</li> <li>3. leeve</li> <li>4. knee</li> <li>5. (no mistakes)</li> </ul>	<ol> <li>15 1. spies</li> <li>2. smell</li> <li>3. sting</li> <li>4. slid</li> <li>5. (no mistakes)</li> </ol>	ANSWERS 1 (1) (2) (3) (4) (5) 2 (1) (2) (3) (4) (5) 2 (1) (2) (3) (4) (5)
<ol> <li>aunt</li> <li>frunt</li> <li>pond</li> <li>hunt</li> <li>(no mistakes)</li> </ol>	<ol> <li>9 1. paths</li> <li>2. bushs</li> <li>3. pants</li> <li>4. beaches</li> <li>5. (no mistakes)</li> </ol>	<ol> <li>16 1. fier</li> <li>2. fade</li> <li>3. polite</li> <li>4. pail</li> <li>5. (no mistakes)</li> </ol>	3 (1) (2) (3) (4) (5)         4 (1) (2) (3) (4) (5)         5 (1) (2) (3) (4) (5)         6 (1) (2) (3) (4) (5)
<ol> <li>Spys</li> <li>jugs</li> <li>lists</li> <li>tents</li> <li>(no mistakes)</li> </ol>	<ol> <li>plane</li> <li>seen</li> <li>mail</li> <li>grande</li> <li>(no mistakes)</li> </ol>	<ol> <li>17 1. ramp</li> <li>2. clapp</li> <li>3. brand</li> <li>4. melt</li> <li>5. (no mistakes)</li> </ol>	7 (1) (2) (3) (4) (5) 8 (1) (2) (3) (4) (5) 9 (1) (2) (3) (4) (5) 10 (1) (2) (3) (4) (5)
<ol> <li>hope</li> <li>taste</li> <li>rice</li> <li>worte</li> <li>(no mistakes)</li> </ol>	<ol> <li>11 1. fast</li> <li>2. truk</li> <li>3. test</li> <li>4. front</li> <li>5. (no mistakes)</li> </ol>	<ul> <li>18 1. heat</li> <li>2. plian</li> <li>3. afraid</li> <li>4. space</li> <li>5. (no mistakes)</li> </ul>	11       1       2       3       4       5         12       1       2       3       4       5         13       1       2       3       4       5
<ol> <li>5 1. steal</li> <li>2. teach</li> <li>3. seene</li> <li>4. steep</li> <li>5. (no mistakes)</li> </ol>	<ol> <li>12 1. wrote</li> <li>2. brave</li> <li>3. woke</li> <li>4. plain</li> <li>5. (no mistakes)</li> </ol>	<ol> <li>19 1. leave</li> <li>2. needle</li> <li>3. seals</li> <li>4. beachs</li> <li>5. (no mistakes)</li> </ol>	14 (1) (2) (3) (4) (5)         15 (1) (2) (3) (4) (5)         16 (1) (2) (3) (4) (5)         17 (1) (2) (3) (4) (5)
<ol> <li>6 1. life</li> <li>2. fire</li> <li>3. nests</li> <li>4. pafths</li> <li>5. (no mistakes)</li> </ol>	<ol> <li>13 1. task</li> <li>2. trust</li> <li>3. taest</li> <li>4. treat</li> <li>5. (no mistakes)</li> </ol>	20 1. stuf 2. self 3. cent 4. lift 5. (no mistakes)	18       1       2       3       4       5         19       1       2       3       4       5         20       1       2       3       4       5         21       1       2       3       4       5
<ul> <li>7 1. crop</li> <li>2. smel</li> <li>3. clap</li> <li>4. split</li> <li>5. (no mistakes)</li> </ul>	<ul> <li>14 1. steam</li> <li>2. teech</li> <li>3. truck</li> <li>4. feast</li> <li>5. (no mistakes)</li> </ul>	<ul> <li>21 1. grand</li> <li>2. bushes</li> <li>3. spreng</li> <li>4. speeches</li> <li>5. (no mistakes)</li> </ul>	

Mark the circle for the word that is misspelled or the circle for no mistakes.

#### Test: Units 1-5



UNIT

6

8 1 disease 15 1 movies I

Mark the circle for the word that is misspelled or the circle for no mistakes.

<b>1</b> 1. scrap	8 1. disease	<b>15</b> 1. movies	
2. snak	2. squeeze	2. diaries	ANSWERS
3. sting	3. screen	3. addresses	1 (1) (2) (3) (4) (5)
4. spirit	4. increese	4. battaries	
5. (no mistakes)	5. (no mistakes)	5. (no mistakes)	00000
2 1. absense	<b>9</b> 1. deptf	16 1. absence	3 (1) (2) (3) (4) (5)
2. release	2. twist	2. lenses	4 (1) (2) (3) (4) (5)
3. parents	3. shift	3. branches	
4. drenched	4. self	4. increase	00000
5. (no mistakes)	5. (no mistakes)	5. (no mistakes)	6 (1) (2) (3) (4) (5)
3 1. pleasant	10 1. chess	17 1. bushes	7 (1) (2) (3) (4) (5)
2. promote	2. thrett	2. drenshed	
3. lonesom	3. spend	3. flashes	8 (1) (2) (3) (4) (5)
4. behave	4. spread	4. benches	9 (1) (2) (3) (4) (5)
<ol><li>(no mistakes)</li></ol>	5. (no mistakes)	5. (no mistakes)	10 (1) (2) (3) (4) (5)
4 1. stitches	11 1. nozzle	18 1. struck	
2. tosses	2. needle	2. split	11 (1) (2) (3) (4) (5)
3. matches	3. lenzes	3. stunt	12 (1) (2) (3) (4) (5)
4. adresses	4. taxes	4. spririt	13 (1) (2) (3) (4) (5)
5. (no mistakes)	5. (no mistakes)	5. (no mistakes)	
5 1. thunder	12 1. grave	19 1. pulse	14 (1) (2) (3) (4) (5)
2. pluse	2. afraid	2. failure	15 (1) (2) (3) (4) (5)
3. trust	3. behaive	3. crust	16 (1) (2) (3) (4) (5)
4. stole	4. scrape	4. surprise	
5. (no mistakes)	5. (no mistakes)	5. (no mistakes)	17 (1) (2) (3) (4) (5)
6 1. diarries	13 1. confide	20 1. combine	18 (1) (2) (3) (4) (5)
2. batteries	2. divide	2. entier	
3. stories	3. polite	3. cherries	
4. memories	4. lonesome	4. hobbies	20 (1) (2) (3) (4) (5)
5. (no mistakes)	5. (no mistakes)	5. (no mistakes)	21 (1) (2) (3) (4) (5)
7 1. woke	14 1. waist	21 1. depth	
2. wheat	2. straight	2. threat	
3. wayst	3. desire	3. stock	
4. whole	4. failere	4. snack	
5. (no mistakes)	5. (no mistakes)	5. (no mistakes)	

### Writing Sample Test 1



Mrs. Brown's class enjoyed their trip to the farm. They plan to report on the day's events in a newsletter. Imagine that you are in the class. Write your report below.

